


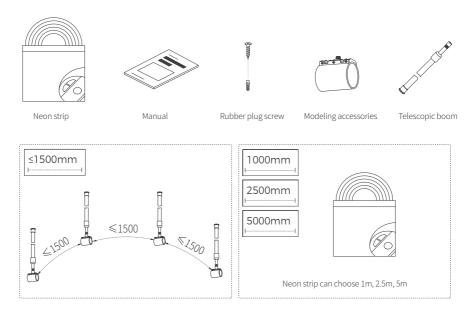
Installation Manual

NNR25 shapeable accessories V1.1

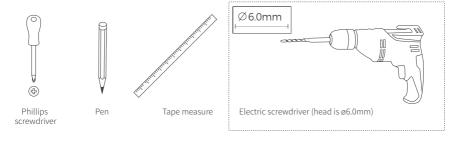


Please read this manual carefully before installation, and install the product in the correct way. Please keep it after reading, so that all users of this product can check it at any time.

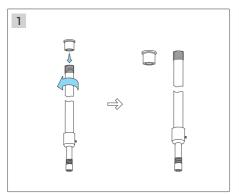
Prepare materials

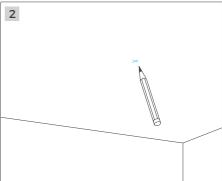


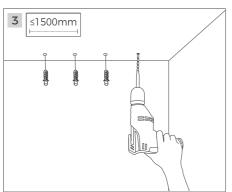
% Installation tools

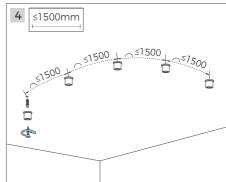


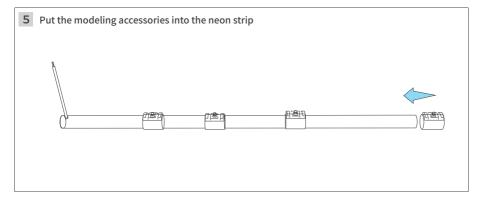
☐ Installation Steps



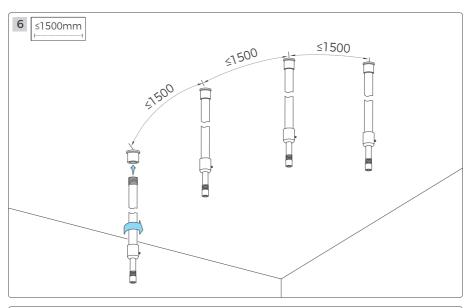


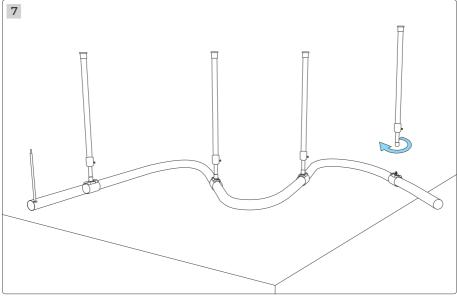




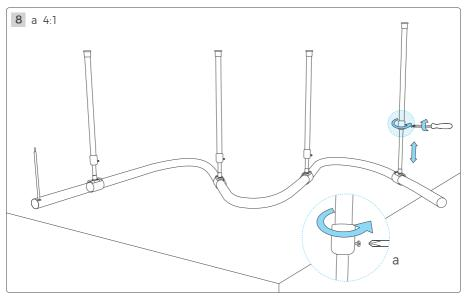


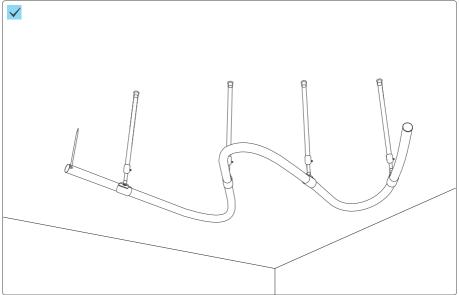
Installation Steps





Installation Steps







Code	Wire length	Load bearing	Outlet	Adaptation model
AS-NNR25DHX-0038	/	4kg	Side	NNR25-XXCSN050CC0100
				NNR25-XXCSN050CC0250
				NNR25-XXCSN050CC0500



Tel: +86-755-2923-1888
E-mail: colors@colorsled.com
Web: www.colorsled.com

Add: Building A5, Qixing Wisdom Park, Shiyan Youth Road,

Bao'an District, Shenzhen, China

